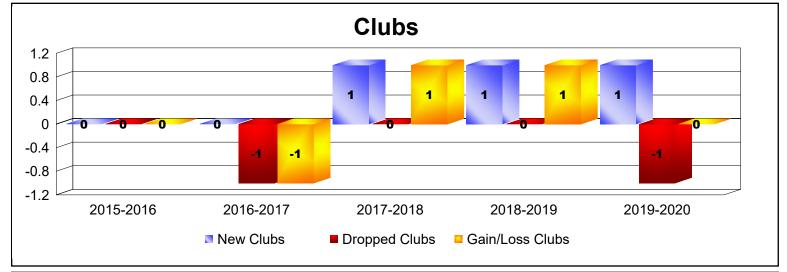
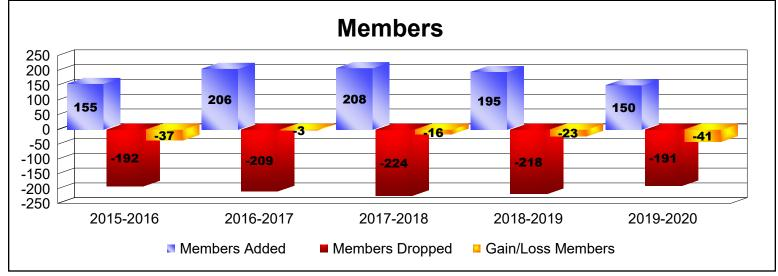
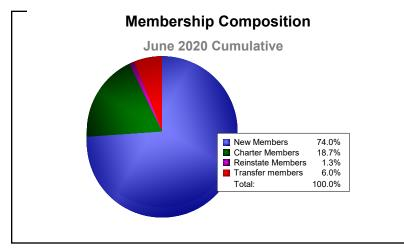
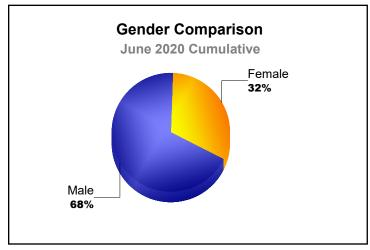
District 41 As of June 2020 Cumulative

Year	New Clubs	Dropped Clubs	Gain/ Loss Clubs	New Members	Charter Members	Reinstate Members	Transfer Members	Total Member Added	Total Members Dropped	Gain/ Loss Members
2015-2016	0	0	0	136	4	11	4	155	-192	-37
2016-2017	0	-1	-1	190	0	9	7	206	-209	-3
2017-2018	1	0	1	176	21	4	7	208	-224	-16
2018-2019	1	0	1	154	23	11	7	195	-218	-23
2019-2020	1	-1	0	111	28	2	9	150	-191	-41
Average	1	0	0	153	15	7	7	183	-207	-24









MBR0065 Page 1 of 1 7/7/2020 3:43:18AM